# BEYOND SECURITY



# Simplex® 1000



# Features

# Access Control

Mechanical pushbutton lock – eliminates problems and costs associated with issuing, controlling, and collecting keys and cards. Provides exterior access by combination, while allowing free egress

# No Battery

Fully mechanical lock eliminates the material and labor expense of battery replacements

# Locking Device

Cylindrical latch with 3-hour UL/ULC fire rating on "A" labeled doors

# Number of Codes

Single access code—one easy-to-manage code for all users

#### Programming

Lock is easily programmed via keypad without removing lock from the door

#### Handing

Factory-handed for left-hand doors; easily changed in the field

### Key Override (Optional)

Small format interchangeable cores, large format removable cores

#### **Operation Modes**

- Pushbutton Access
- Passage (select models)—allows access without using the lock entry code. Feature activated from the inside with a thumbturn or key (included with all passage feature models).
- Lockout (select models)—disables the lock from the inside so that the entry code cannot be used to gain access. Access is permitted using the key override only.

#### Economical

A cost effective access control solution

Mechanical Features		
Construction	Heavy-duty cylindrical lock housing with cast front housing; unified trim plate; cast knobs	
Numeric Keypad	Vandal resistant, solid metal pushbuttons	
Standard Finishes	Satin Chrome: 26D (626), Antique Brass 05 (609)	
Optional Finishes	Bright Brass 03 (605), Bright Chrome 026 (625)	
Backset	2 <sup>3</sup> /4" (70 mm), 2 <sup>3</sup> /s" (60 mm)	
Latch	1/2" (13 mm) throw latch, 3/4" (19 mm) throw latch (optional)	
Minimum Stile Recommended	5" (127 mm)	
Weight	7.25 lbs. (3.3 kg)	
Strike	Standard strike plate; ASA strike plate	
Key Override	Small format. Doct and acquirelants (6 on 7 nin langth), some not included	
Interchangeable Cores	Small format—Best and equivalents (6 or 7-pin length); core not included	
Removable Cores	Large format—Medeco/ASSA/Yale/Abloy (5 or 6-pin length), Corbin Russwin (6-pin length), Schlage, and Sargent; core not included	
Installation		
Door Preparation	Easily installs on wood or metal doors. ASA 161 door preparation with additional through bore holes required.	
Door Thickness	Pre-assembled to accommodate 1 <sup>5</sup> / <sub>8</sub> " (41mm) to 1 <sup>7</sup> / <sub>8</sub> " (48mm) doors. Hardware included to cover door thickness applications:1 <sup>3</sup> / <sub>8</sub> " (35mm) to 1 <sup>1</sup> / <sub>2</sub> " (38mm), 2" (51mm) to 2 <sup>1</sup> / <sub>4</sub> " (57mm)	
Items Supplied Include	Lock assembly, installation manual, full-scale template, combination change plug and access key, and required installation hardware	

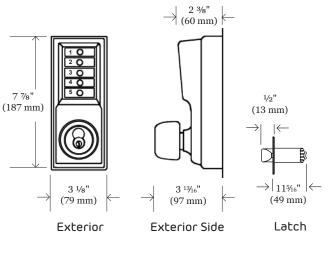
## Certification and Testing

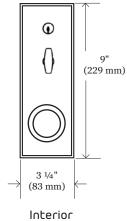
-	
Durability	D.O.D. Compliant 5220.22M for supplemental access control; weather resistant
Fire Rating	3-hour UL/ULC fire rating for "A" labeled doors

# Warranty

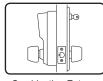
Warranty

3-year warranty

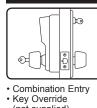




# Model 101x

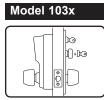




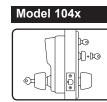


Model 102x

(not supplied) • Interior Combination Change

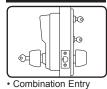


- · Combination Entry
- Interior Combination Change
- Passage



- · Combination Entry
- Key Override (not supplied)
- Passage
   Interior Combination Change

# Lockout Models



- Key Override
- (not supplied)
  Interior Combination Change
  Lockout from Inside Trim

Kaba Access & Data Systems Americas Winston-Salem NC 27105 1-800-849-8324 www.kaba-adsamericas.com